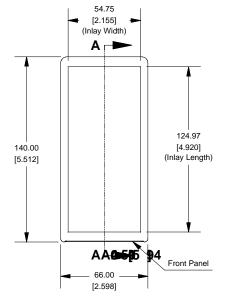
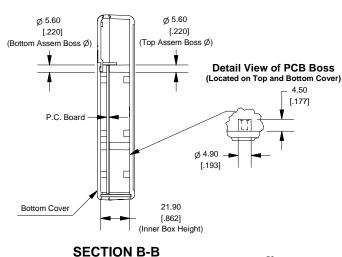
2

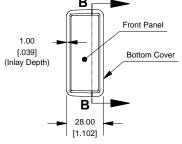
Top View of Assembly

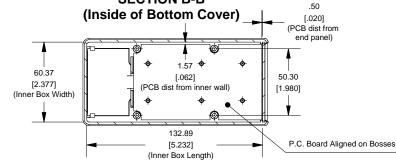


SECTION A-A (Side View Inside Assembly)



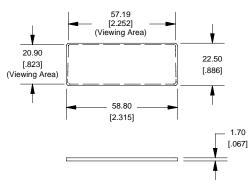
End View of Assembly

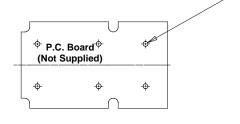




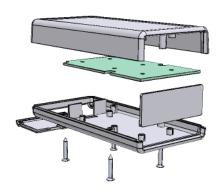
Maximum P.C. Board Size

Front/Rear Panel (Dashed Line Indicates Viewing Area)





Hand Held Instrument (1593Y)



Enclosures can be Factory Modified (Milling, Drilling, Printing etc.) Solid models of this enclosure available in STEP or IGES.

Contact Factory mim@hammondmfg.com

	NOTE	
Eı	nclosure molded from GP ABS (UL94-HB) plastic.	
Р	urchased assembly includes top and bottom cover, front panel	
(p	plastic), battery door and 4 cover screws.	

PART NUMBERS			
1593Y Enclosure			
Black Enclosure	1593YBK		
Grey Enclosure	1593YGY		
ACCESSORIES			
Cover Screws (Pkg 100) [#4 x 3/4" self-tapping oval head (19.1mm)]	1593QS100 (Silver) 1593QS100BK (Black)		
P.C. Board Screws [#4 x 1/4" self-tapping (6.4mm)]	1593ATS50 (Pkg 50) 1593ATS100 (Pkg 100)		
Belt or Pocket Clip	1599CLIP (Black) 1599CLIPGY (Grey)		
Infrared Panels (Pkg 10)	1593DIR10		



4

2